


TL4K

series



Product Segments

Ergo Motion

TiMOTION's TL4K series is a high-value lifting column designed explicitly for ergonomic desks, work tables, and other height-adjustable systems. Work surfaces adapt quietly and smoothly with synchronous movement. The TL4K is compatible with TC series Control Boxes and TH/TDH series controls, and it can be controlled quietly and smoothly with synchronous movement. All Ergo Motion TC series control boxes have a less than 0.1W standby power option that reduces power consumption. Our wide range of columns offers solutions to satisfy customers' working environment project requirements. The TL4K has a three-stage telescopic profile designed for a narrow-top, wide-bottom square appearance.

General Features

Max. load 600N (push)
Max. speed at max. load 32mm/s
Max. speed at no load 45mm/s

Retracted length Standard (compatible with foot):

590 / 560(M) / 520(S)mm

Extended (compatible with shoe):

610 / 580(M) /540(S)mm

Dimension of outer tube 70*70mm square

Stages 3-stage

Stroke 650 / 660 (M, S) mm

Output signals Hall sensors Voltage 24V DC

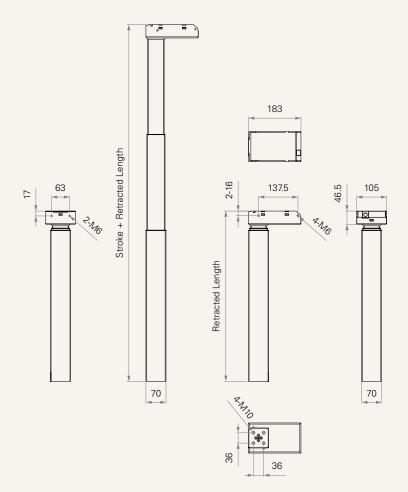
Color Black, white, grey, or special grey

With motor house

1

Drawing

Standard Dimensions (mm)



Load and Speed								
CODE Load (N) Push	Self Locking Force (N)	Typical Current (A)		Typical Speed (mm/s)				
		No Load 29V DC	With Load 29V DC	No Load 29V DC	With Load 29V DC			
d (5200RPM)								
600	600	2.5	6.0	45.0	32.0			
	Load (N) Push d (5200RPM)	Load (N) Self Locking Force (N) d (5200RPM)	Load (N) Push Push Force (N) No Load 29V DC	Load (N) Push Self Locking Force (N) No Load 29V DC With Load 29V DC d (5200RPM)	Load (N) Self Locking Typical Current (A) Typical Spee Push No Load With Load No Load 29V DC 29V DC 29V DC d (5200RPM)			

Note

- 1 Above self lock, typical current and typical speed performance are tested with Timotion control boxes.
- 2 Parameters above are from tested average, please refer to approval drawing for final value.

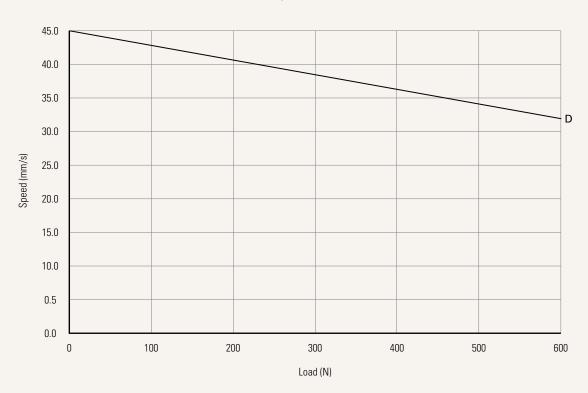


2

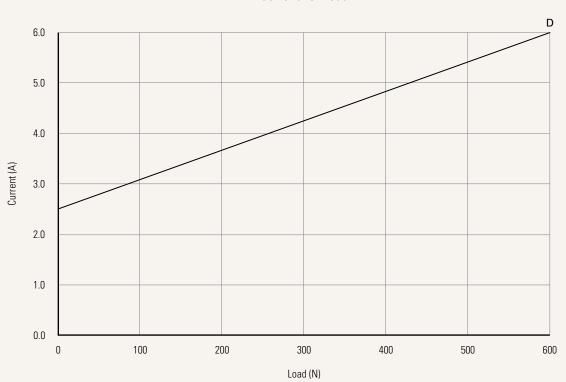
Performance Data (24V DC Motor)

Motor Speed (5200RPM)

Speed vs. Load



Current vs. Load



Note

1 The performance data in the curve charts shows theoretical value.



TL4K Ordering Key



Version: 20230714-F

TL4K

				VEISION, 20230714-1	
Appearance of Motor House	C = TiMOTION standard				
Voltage	2 = 24V DC				
Load and Speed	See page 2				
Stroke & Retracted Length (mm)	See page 5				
Color	1 = Black, RAL 9005	2 = White, RAL 9016	3 = Grey, RAL 9006	4 = Special grey, RAL 9022	
Wiper Color	1 = Black	2 = White	3 = Grey	4 = Matte black	
Bracket See page 5	0 = Without L = Left, Standard bracket R = Right, Standard bracket		B = Back, Standard bracket (For wall mounting application)		
Bottom Plate Type	1 = M10	2 = M6			
Bottom Plate Height	1 = Standard		2 = Extended outer tube for shoe		
Output Signals	2 = Hall sensor * 2				
Connector See page 5	1 = DIN 6P, 90° plug E = Molex 8P, 180° plug, standard		F = Molex 8P, 90° plug, without anti-clip, for TC22 / TC23		
Cable Length (mm)	1 = Straight, 500	3 = Straight, 1000	4 = Straight, 1500		

Note

¹ The TL is designed especially for push applications, not suitable for pull applications.

TL4K Ordering Key Appendix



Stroke & Retracted Length (mm)

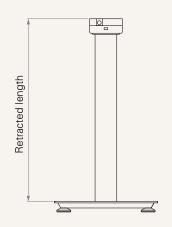
Foot Assembly	Stroke & Retracted Length			
	Standard	M	S	
Standard, for Foot (Excluding Foot)	650 / 590	660 / 560	660 / 520	
Extended Outer Tube for Shoe (Excluding Shoe)	650 / 610	660 / 580	660 / 540	

Note


1 Only specific TEK could be with the shoes, please refer to TEK speccode

Foot Assembly

Standard, for foot (excluding foot)

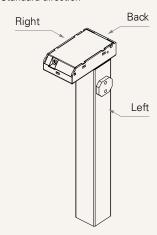


Extended outer tube for shoe (excluding shoe)



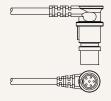
Bracket

Standard direction

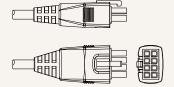


Connector

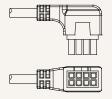
1 = DIN 6P, 90° plug



E = Molex 8P, 180° plug, standard



F = Molex 8P, 90° plug, without anticlip, for TC22 / TC23



Terms of Use